


## narada table

Our Narada Table offers more than meets the eye with its fluid design and hidden talents. The silhouette is clean while also packing a comfortable visual weight - a paradox that makes this piece at home in a myriad of designs. The mitered waterfall edge moves the eye from leg to leg, keeping one's focus on the grain's naturally flowing pattern. Concealed wire management, hidden within a discreet plywood channel, continues the dedication to uninterrupted movement while also providing users with access to data and charging capabilities. Whether working the space as a focal point or blending seamlessly into the world around it, our Narada Table is a quality-crafted work of useful art from wood.







2

# narada table

Our Narada Table as a study in form and function. The fluid lines move the eye; the clean footprint allows a seamless integration into the environment; and the hidden channel offers concealed wire management.



Standing height version shown in Maple with Portobello finish and two COHV1 data units

### NARADA TABLE


Solid wood top with waterfall edge wood slab legs and plywood channel running interior of one leg

## SIZES

LENGTH: 60" - 240" WIDTH: 36", 42", 48", 54", 60" HEIGHT: 30", 42"

### DETAILS

Base allows for concealed wire management; top composed of three or more slabs; available in standing and sitting height; available in live edge or square edge profiles



- Visit www.meyerwells.com/narada for complete details - 5

# make it yours

### WOOD FINISHES



MAPLE SNOW





WALNUT SNOW



SV MONTEREY



MAPLE NATURAL





WALNUT NATURAL



SV RIFT WHITE OAK



MAPLE CARAMEL





WALNUT CARAMEL



SV VG FIR



MAPLE NUTMEG

MAPLE EARTH



OAK FARTH



WALNUT NUTMEG



SV QTR TEAK





WALNUT EARTH





WALNUT DISCOVERY





MAPLE HEMATITE

MAPLE PORTOBELLO

MAPLE RAVEN

MAPLE DISCOVERY



OAK RAVEN



WALNUT HEMATITE







WALNUT PORTOBELLO



WALNUT RAVEN

### POWER MODULES

Our standard power/data boxes are configured with 1-4 UL listed electrical outlets and optional USB, HDMI and cutout for a telecom plate. All units are available in black and white standard. Custom data units and finishes are also available.

#### SURFACE INSTALLATION




COVE 2 POWER



COVE 4 POWER

### SURFACE INSTALLATION - ROUND





COVER ROUND 1 PWR COVE ROUND 2 PWR ECLIPSE

SURFACE INSTALLATION - WITH COVER

UNDER MOUNT INSTALLATION















ASHLEY DUO UNDER INTERACT G2 UT

- Visit www.meyerwells.com/narada for complete details -

